



HEAVY-DUTYCASTER.COM

PHIL@HEAVY-DUTYCASTER.COM

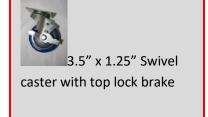
336-362-1639

https://www.heavy-dutycaster.com

Light Duty Casters for Material Handling Carts, Food Service Carts, Institutional Carts, Commercial Dollies & Warehouse and Production Areas.

Part #	Swivel/Rigid	Wheel Size (Diameter x Tread Width), Wheel Material, Bearings, Color	Capacity	Overall Height	Price Each	Shipping Locations
5230-01-PPBG	Swivel	3" x 1.25" Polyurethene on Poly w/ Ball Bearings; Grey, Black, or Blue	250#	4-1/16 in.	\$8.00	GA, IL
5230-01-PPBG-TLB	Swivel w/ Top Lock Brake	3" x 1.25" Polyurethene on Poly w/ Ball Bearings; Grey, Black, or Blue	250#	4-1/16 in.	\$10.00	GA, IL
5230R-01-PPBG	Rigid	3" x 1.25" Polyurethene on Poly w/ Ball Bearings; Grey, Black, or Blue	250#	4-1/16 in.	\$7.00	GA, IL
5235-01-PPBG	Swivel	3.5" x 1.25" Polyurethene on Poly w/ Ball Bearings; Grey, Black, or Blue	250#	4-5/8 in.	\$9.00	GA, IL
5235-01-PPBG-TLB	Swivel w/ Top Lock Brake	3.5" x 1.25" Polyurethene on Poly w/ Ball Bearings; Grey, Black, or Blue	250#	4-5/8 in.	\$11.00	GA, IL
5235R-01-PPBG	Rigid	3.5" x 1.25" Polyurethene on Poly w/ Ball Bearings; Grey, Black, or Blue	250#	4-5/8 in.	\$8.00	GA, IL





Part #	Swivel/Rigid	Wheel Size (Diameter x Tread Width), Wheel Material, Bearings, Color	Capacity Overall Height		Price Each	Shipping Locations
5240-01-PPBG	Swivel	4" x 1.25" Polyurethene on Poly w/ Ball Bearings; Grey, Black, or Blue 275# 5-1/8 in.		\$10.00	GA, IL	
5240-01-PPBG-TLB	Swivel w/ Top Lock Brake	4" x 1.25" Polyurethene on Poly w/ Ball Bearings; Grey, Black, or Blue	275#	5-1/8 in.	\$12.00	GA, IL
5240R-01-PPBG	Rigid	4" x 1.25" Polyurethene on Poly w/ Ball Bearings; Grey, Black, or Blue	275#	5-1/8 in.	\$9.00	GA, IL
5250-01-PPBG	Swivel	5" x 1.25" Polyurethene on Poly w/ Ball Bearings; Grey, Black, or Blue 300# 6-3/			\$11.00	GA, IL
5250-01-PPBG-TLB	Swivel w/ Top Lock Brake	5" x 1.25" Polyurethene on Poly w/ Ball Bearings; Grey, Black, or Blue	300#	6-3/16 in.	\$12.00	GA, IL
5250R-01-PPBG	Rigid	5" x 1.25" Polyurethene on Poly w/ Ball Bearings; Grey, Black, or Blue	300#	6-3/16 in.	\$10.00	GA, IL
5260-01-PPBG	Swivel	6" x 1.25" Polyurethene on Poly w/ Ball Bearings; Grey, Black, or Blue 325# 7-3/8 in.		\$13.00	GA, IL	
5260-01-PPBG-TLB	Swivel w/ Top Lock Brake	6" x 1.25" Polyurethene on Poly w/ Ball Bearings; Grey, Black, or Blue 325# 7-3/8 i		7-3/8 in.	\$15.00	GA, IL
5260R-01-PPBG	Rigid	6" x 1.25" Polyurethene on Poly w/ Ball Bearings; Grey, Black, or Blue	325#	7-3/8 in.	\$12.00	GA, IL



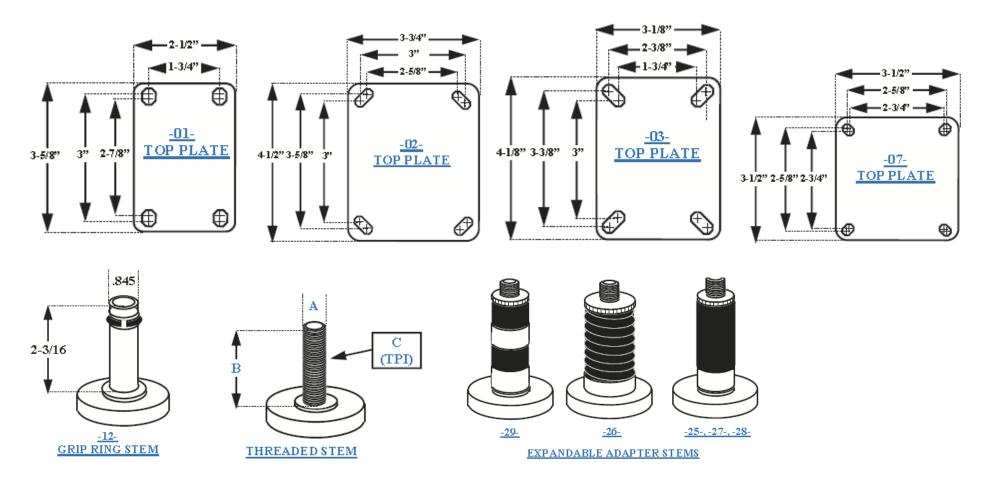


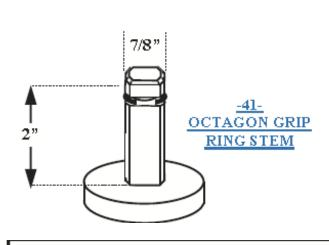


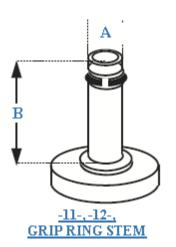


Our Light Duty Casters have capacity up to 350#. We use a double ball swivel raceway for added durability and ease of swivel action. A metal dust cover helps protect the swivel race. Applications include: material handling carts and trucks, food service equipment and carts, institutional, commercial, and hospital carts and equipment. As well as dollies, wire shelving, and warehouse carts.

Top Plate Sizes and Stem Sizes Available:







	11	7/16 x 1-1/2	
GRIP RING STEM	12	845 x 2-3/16	
	14	1.48 x 3 WITH DUAL GRIP RINGS	
	14CDH	1.48 x 3 WITH DUAL GRIP RINGS W-5/16 CROSS DRILLED HOLE	
THREADED STEM		A-B x C	
(WITH LOWER NUT UNDER RACE WAY)	21	1/2-13 x 1	
	22	1/2-13 x 1-1/2	
	23	1/2-13 x 2-3/16	
	24	1/2-13 x 2-1/4	
	26N	1/2-13 x 2-13/16	
	58134	5/8-11 x 1-3/4	
	34134	$3/4$ - 10×1 - $3/4$	
	344	3/4-10 x 4	
PIPE THREAD STEM	34PT	THREADED FOR 3/4 PIPE COUPLING x 3/4 LONG	
	25	FOR 1-3/8 I.D. 1-1/2 O.D. TUBING	
	26	FOR 1-1/2" I.D. 1-5/8 O.D. TUBING	
EXPANDABLE ADAPTER STEMS	27	FOR 7/8" I.D. 1" O.D. TUBING	
	28	FOR 1" I.D. 1-1/8" O.D. TUBING	
	29	FOR 1-1/8" I.D. 1-1/4 O.D. TUBING	
ROUND PLAIN STEM	31	7/8 x 1-7/16 WITH 5/16 CR OSS DRILLED HOLE 29/32 UP	
OCTAGON STEM W/ GRIP RING	41	7/8 x 2-1/4 WITH ONE GRIP RING (TOP)	
OCTAGON STEM W/ CROSS DRILLED HOLE	42	7/8 x 2 WITH 5/16 CROSS DRILLED HOLE 1" UP	
OCTAGON STEM W/ GROOVE (NO RING)	45	7/8 x 2-1/4 (GROOVE WITH NO GRIP RING)	
SQUARE STEM	51	7/8 x 2 WITH 1/4" CROSS DRILLED HOLE 1" UP	

PEDAL WHEEL BRAKE (SWIVELS ONLY)



PWB

INTEGRATED TLB



TLB

QUICK CHANGE PLATE FOR

-01- T OP PLATE (WILL NOT WORK ON RIGID STAMPED RIGS)



QCP-01-5200 (ZINC PLATED, BOLTED ON) QCP-01-5200-UNPLATED (UNPLATED. WELDED ON)